

Cubes: Switching Between Cube-Based Visualisations

Release Date

2016 Q2

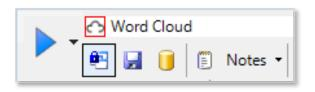
Summary

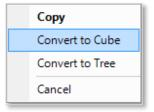
Visualisations based upon Cubes can now be easily converted into many other Cube based visualisations.

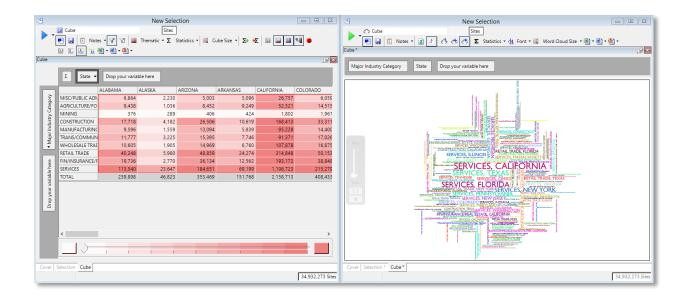
A number of tools in FastStats are based upon Cubes. It is now possible in many cases to switch between these cube based views if you so wish. The tools that are affected are the Cube, Tree, Venn, Word Cloud, Map and Charting. See below for a list of the switching options for each tool.

To currently switch between views:

- Right click on the drag handle icon of the view you wish to switch and drop on the workspace (or on the ribbon bar if you are working in a maximised view)
- A pop up menu will appear with the **Convert** options available for that tool
- Click on the appropriate option and a new window will appear with that view being displayed







Visualisation Tool Convert to... Options

Cube Tree, Word Cloud

Tree Cube, Word Cloud

Venn Cube, Tree, Word Cloud

Word Cloud Cube, Tree

Map Cube, Tree, Word Cloud

Charting Cube